

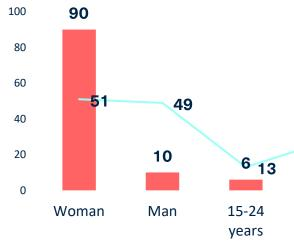
Average issue readership (print) 50 300

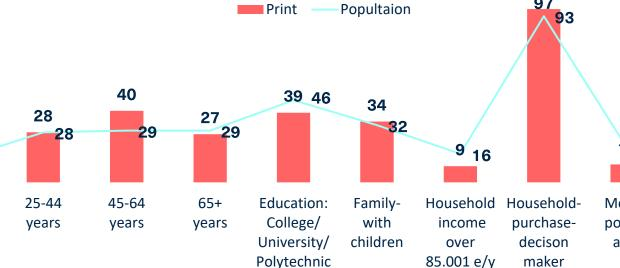
Times read (print)	
2,9	

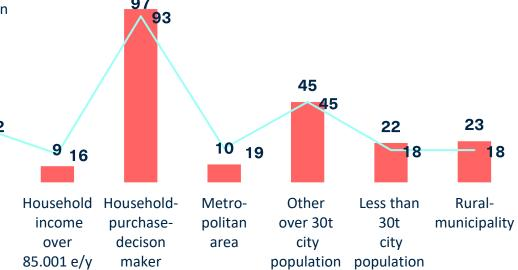
Time spent reading an issue (print) 49 min.

Readers' TOP 3 topics of interest	index	% Ihana	% 15+ pop.
Handicrafts	224	57	26
Decorating	156	48	31
Beauty care and cosmetics	144	23	16

Reader profile (%)









Key figures

Average issue readership (AIR) = Total number of average issue readers (AIR).

Times read = Average number of times one issue of a magazine is read or browsed through.

Total reach = Average issue readers (AIR) + average weekly reach of the digital versions of the magazine (net).

This is calculated similarly for every magazine despite the number of issues per year.

Time spent reading an issue = The average time spent with one magazine issue.

Audience in print and digital

- Only print = Percentage of audience who only read the print magazine in question
- <u>Print and digital</u> = Percentage of audience who read both the print magazine and it's digital version(s)
- Only digital = Percentage of audience who only read the digital version(s) of the magazine in question

Reader profile (%)

- <u>Print</u> = background characteristics of print magazine readers
- <u>Digital</u> = background characteristics of digital magazine readers
- <u>Population</u> = all the respondents (everyone over 15 years old)

Readers' TOP 3 topics of interest

Index = Ratio of cover% to cover% in total

A value over 100 indicates that the magazine's readers are relatively more interested in topic of interest than the respondents* in total.

- *) everyone over 15 years old
- <u>% Magazine</u> = Percentage of readers interested in the topic in question
- % population = % Percentage of all the respondents (everyone over 15 years old) interested in the topic in question

